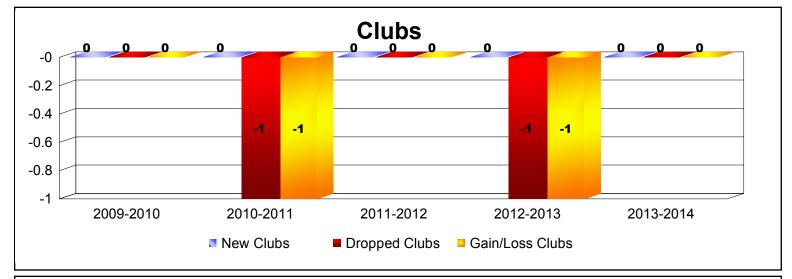
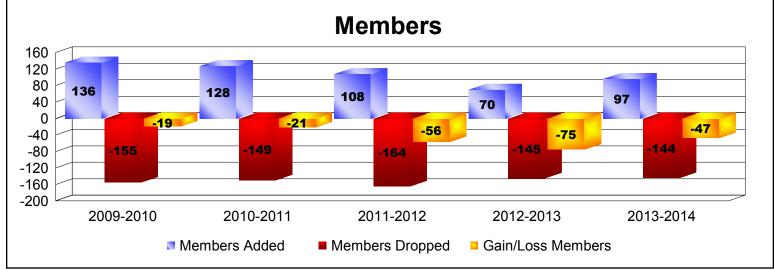
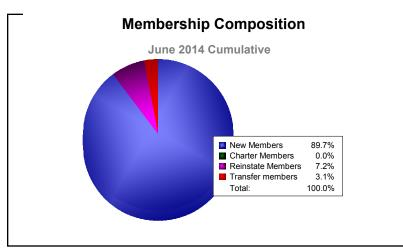
District 11 E2

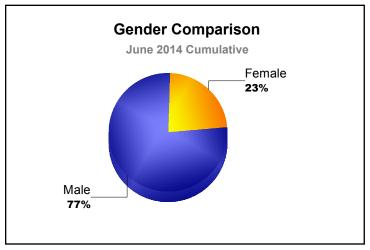
As of June 2014 Cumulative

Year	New Clubs	Dropped Clubs	Gain/ Loss Clubs	New Members	Charter Members	Reinstate Members	Transfer Members	Total Member Added	Total Members Dropped	Gain/ Loss Members
2009-2010	0	0	0	114	0	17	5	136	-155	-19
2010-2011	0	-1	-1	106	0	16	6	128	-149	-21
2011-2012	0	0	0	92	0	7	9	108	-164	-56
2012-2013	0	-1	-1	61	1	7	1	70	-145	-75
2013-2014	0	0	0	87	0	7	3	97	-144	-47
Average	0	0	0	92	0	11	5	108	-151	-44









MBR0065 Page 1 of 1 9/2/2014 12:28:30PM